
MONTHLY FINANCIALS DECEMBER 2023

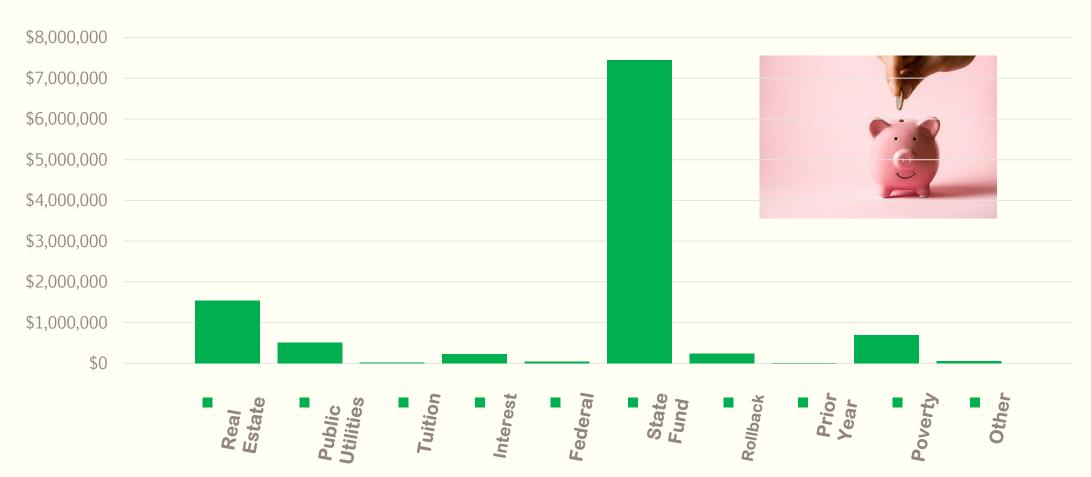
Kim Beckley, Treasurer



GENERAL FUND REVENUES

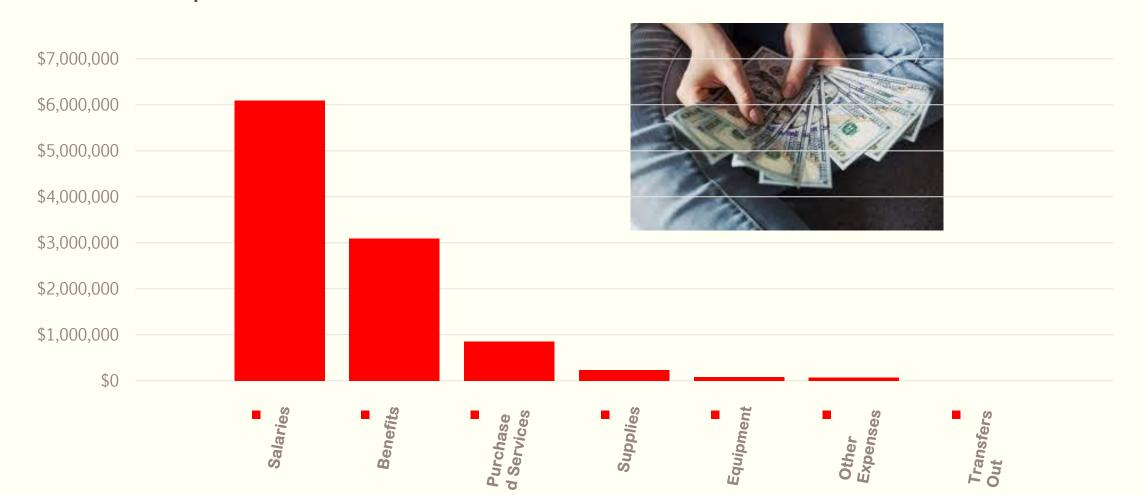
Fiscal Year 2024 (6 months) total revenues are slightly lower than budget: 48.37% (50%)

FY24 is up 3.84% over FY23; Property tax revenue is historically higher in the second half of the fiscal year than the first half; Tax advances can be requested starting this month




GENERAL FUND EXPENDITURES

Fiscal Year 2024 (6 months) total expenditures are lower than budgeted: 46.56% (50%) 87.2% of expenditures related to Salaries and Benefits; FY24 is down 1.55% from FY23



General Fund Fiscal Year 2024



Total Revenues \$10,791,727

Total Expenses \$10,540,299

December Surplus/Deficit \$811,717

FY24 Surplus/Deficit \$251,428

True Days Cash 122.24 days

ESSER Funds – December Activity

ESSER III Expenditures:

- \$159,912.78 Capital Outlays
 - Construction management fees, building entrance renovation projects, chillers, chilled water coil conversion project, update Trane control system
- Outstanding purchase orders \$440,472.88
 - Chillers, project management for entrances, construction contract for entrances including change orders, balance on CIS roof, balance to convert Trane control system, balance for chilled water coil conversion
- Balance in ESSER III \$49,732.92 (chromebooks)

STATE/FEDERAL PROGRAMS

Program	December Expenditures (waiting for reimbursement)
Early Childhood Education	\$ 22,119.68
ESSER III (part of Nov and Dec)	\$804,834.07
IDEA-B Special Education	\$ 55,860.22
Title I Non-Competitive, Supplemental	\$ 709.91
Title I	\$ 73,605.70
IDEA Early Childhood Special Education	\$ 2,494.76
Title II	\$ 1,487.90
Title V	\$ 695.55
Total Reimbursement for December	\$961,807.79
National School Lunch Program	\$ 60,206.00

Fund Balances as of 12/31/2023

General Fund (Fund 001)	\$ 7,580,942.87
Special Revenue Fund (all other funds)	\$ (535,544.76)
Debt Service Fund (Fund 002)	\$ 27,477.24
Permanent Improvement (Fund 003)	\$ 479,281.26
Capital Projects Fund (004 - Bond)	\$ 9,675.40
Enterprise Fund (Fund 006 & 009)	\$ (78,051.18)
Trust & Agency Fund (Fund 007 & 200)	\$ 76,326.58
Fund Balances	\$ 7,560,107.41